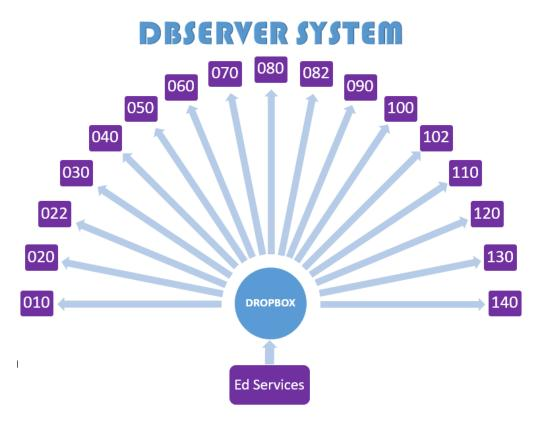


DBSERVER

The **DBSERVER** system was set up to insure that all teachers would have easy access to Kativik program materials, regardless the school and community or the internet accessibility.

A powerful MAC server computer in each school is linked via DROPBOX to Ed Services in Kuujjuaq.



Files are managed and shared by Ed Services and, once uploaded, they remain saved in the memory of the Mac servers.

In the schools, computers are linked through the school's internal network to the Mac server. This link allows viewing access to all the files on the server. Any files or documents can be transferred and saved to the desktop of the viewing computer.

Advantage: No internet access is needed.

Disadvantage: The server is only accessible within the school.

To access files outside school, they would have to be transferred

to a laptop, USB or external hard drive.

Using the DBSERVER

Open the **EdServices** folder:

Name	Date modified	Туре
EdServices (192.168.26.226)	01/08/19 12:15	File folder
~~		
Choose a department:		
Name	Date modified	Type
- 1st Language - Inuttitut	01/08/19 08:47	File folder
2ndLanguage	01/08/19 11:38	File folder
Compassionate Schools	01/08/19 11:42	File folder
Complementary services	01/08/19 11:43	File folder
Culture & Land Survival	01/08/19 11:50	File folder
Curriculum	01/08/19 11:55	File folder
Software	01/08/19 12:14	File folder
Teacher Training	09/04/19 14:34	File folder
Choose a level:		
Name	Date modified	Туре
Pri	01/08/19 09:10	File folder
Sec S	01/08/19 10:59	File folder
Specialists	01/08/19 11:38	File folder
WOTP	01/08/19 11:38	File folder

Select a language:

Name	Date modified	Туре
EN	01/08/19 10:58	File folder
FR FR	01/08/19 11:35	File folder

Choose the subject:

Name	Date modified	Туре
Careers	01/08/19 09:22	File folder
CCD	01/08/19 09:22	File folder
	01/08/19 09:41	File folder
Healthy Schools	01/08/19 09:42	File folder
Mathematics 💫	01/08/19 09:47	File folder
Personal Life and Social Skills	01/08/19 09:54	File folder
Phys Ed	01/08/19 09:55	File folder
Sciences	01/08/19 10:29	File folder
SocialStudies	01/08/19 10:33	File folder
₩OTP	01/08/19 10:59	File folder
-Kativik Curriculum Catalogue2019-20	08/03/19 11:51	Adobe Acrobat D

Select the folder or student level:

Name	Date modified	Туре	Size
1st cycle Exam 2019	01/08/19 09:42	File folder	
Document to share	01/08/19 09:42	File folder	
Evaluation	01/08/19 09:42	File folder	
Math 1.0 - Arctic Hare	01/08/19 09:42	File folder	
Math 1.1 1.2 - Arctic Fox	01/08/19 09:43	File folder	
Math 1.1 1.2 - Snowy Owl	01/08/19 09:44	File folder	
Math 2.1	01/08/19 09:45	File folder	
Math 2.2 CST4	01/08/19 09:46	File folder	
Math 2.3 CST4	01/08/19 09:46	File folder	
Math 2.3 TS4	01/08/19 09:46	File folder	
Math Tools	01/08/19 09:46	File folder	
math worksheet factory	01/08/19 09:47	File folder	
PowerPoint	01/08/19 09:47	File folder	
RESOURCES	01/08/19 09:47	File folder	
	01/08/19 09:47	File folder	
5 MATH TRICKS THAT WILL BLOW YOUR	19/08/18 00:27	MP4 File	50,290 KB
Math 2013_2014 ENG	14/08/13 08:04	Microsoft PowerP	106 KB
Math 2014_2015 ENG	07/08/14 13:01	Microsoft PowerP	104 KB

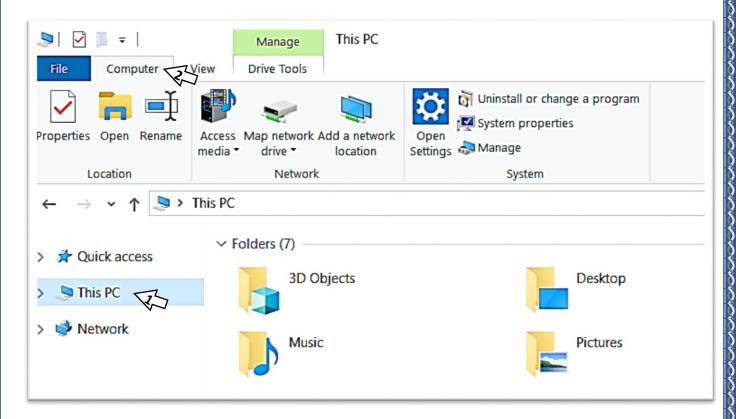
Here you will find all the documents, videos and other resources available to teachers:

Name	Date modified	Type	Size
Extra Resources 2.3	01/08/19 09:46	File folder	
75365_MATH3000_Sec4CST_Solutions	07/12/17 11:28	Adobe Acrobat D	14,685 KB
Math 2.3 _ Term 1 _ teaching guide_revised	02/11/17 09:28	Adobe Acrobat D	1,809 KB
Math 2.3 _ Term 2 _ teaching guide	17/01/18 15:04	Adobe Acrobat D	1,644 KB
Math 2.3 _ Term 3 _ teaching guide	07/02/18 12:40	Adobe Acrobat D	1,547 KB
MATH3000_Sec4CST_Workbook	07/12/17 11:07	Adobe Acrobat D	10,752 KB

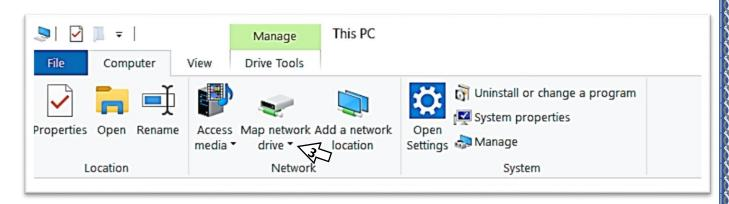
All the computers in the schools should have a link to the DBSERVER.

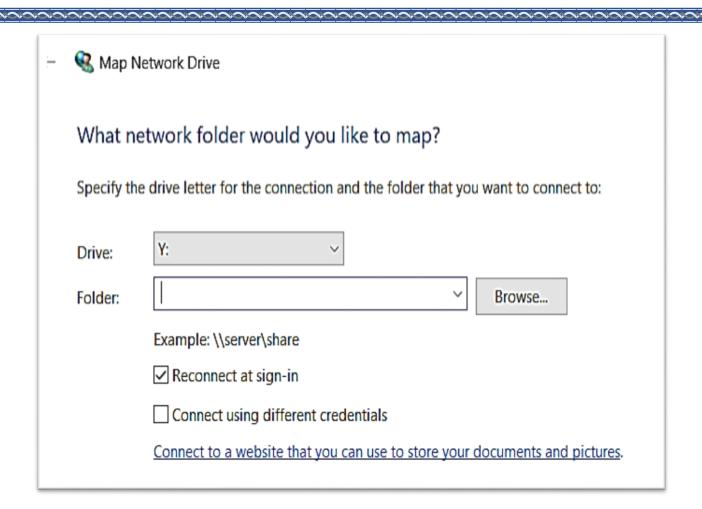
If there is a computer without a link or with a link that no longer functions, here is the procedure to create a new link for **PC**s:

- 1. Open FILE EXPLORER and select THIS PC.
- **2.** Look at the options at the top of the page and select **COMPUTER**.

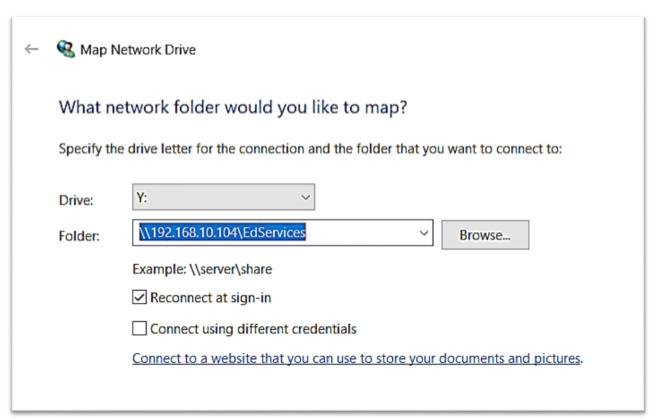


3. From the options, select **MAP NETWORK DRIVE**.





Need to type \\ip address\EdServices (the IP address for each school is in the list that follows)



List of the DB server addresses:

10 - Kangiqsualujjuaq	192.168.10.104
20 - Kuujjuaq (Jaanimmarik Secondary School)	192.168.20.50
22 - Kuujjuaq (Pitakallak Primary School)	192.168.22.90
30 - Tasiujaq (Ajagutak)	192.168.30.50
40 - Aupaluk (Tarsakallak)	192.168.41.65
50 - Kangirsuk (Sautjuit)	192.168.50.118
60 - Quaqtaq (Isummasaqvik)	192.168.60.6
70 - Kangiqsujuaq (Arsaniq)	192.168.70.90
80 - Salluit (Ikusik Secondary School)	192.168.80.50
82 - Salluit (Pigiurvik Primary School)	192.168.82.50
90 - Ivujivik (Nuviiti)	192.168.90.50
100 - Puvirnituq (Iguarsivik Secondary School)	192.168.100.50
102 - Puvirnituq (Ikaarvik Primary School)	192.168.102.90
110 - Akulivik (Tukisiniarvik)	192.168.110.90
120 - Inukjuak (Innalik)	192.168.121.237
130 - Umiujaq (Kiluutaq)	192.168.130.90
140 - Kuujjuaraapik (Asimauttaq)	192.168.140.107

Username: dbserver

Password: dropboxDBaccess